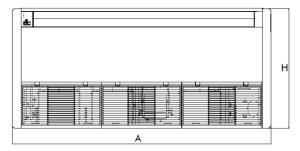




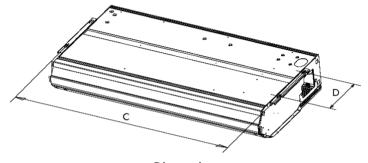
| | - ' ' ' | Multi-Room Ductless systems | | | |
|---|--|---|-----------------------|--|--|
| Submittal Data: SC-12 | 2FM-HP230 | 12,000 BTU/H Universal Floor/Ceiling Unit | | | |
| Job Name | | | Date | | |
| Purchaser | | Engineer | | | |
| Submitted To | | For Reference | Approval Construction | | |
| Unit Designation | | Schedule No. | | | |
| GENERAL FEATURES | | | | | |
| -Floor Stand or Ceiling Mount -Quiet Operation -Multi-Speed Fan | | 1:- | | | |
| -4-way Discharge Air Flow | | | | | |
| -Swing Louvers | | | | | |
| -Remote Control Lockout | | | 100 | | |
| -Wired and Wireless Remote Controlle | rs | | | | |
| | | | | | |
| | | | | | |
| | | | | | |
| System Ra | atings | Physical Specifications | | | |
| Cooling* | | | | | |
| Rated Capacity | 11,946 BTU/H | Unit Dimensions (LxHxD) | 48.0 x 27.5 x 9.0 -in | | |
| Llooting* | | | 1220 x 700 x 225-mm | | |
| Heating* Rated Capacity | 13,1400 BTU/H | Weight (Net/Shipping) | 88/110 LBS | | |
| ivaled Capacity | 13,1400 010/11 | Weight (Newshipping) | 00/110 LD3 | | |
| Sound Level (Hi/Lo)** | | Drain Size (OD) | 0.67-in | | |
| Cooling | 40/36 dbA | | 17-mm | | |
| Heating | 40/36 dbA | | | | |
| Air Flour (magy) | | | | | |
| Air Flow (max) Indoor Fan | 382 CFM | | | | |
| Illuuul Fall | 302 CFW | | | | |
| | | | | | |
| Electrical F | Patings | Refrigerant Piping Data | | | |
| Licetifeat 1 | tatings | Refrigerant riping Data | | | |
| Fan Motor | | Refrigerant Type | R410A | | |
| Output Power | 55 W | | | | |
| FLA | 0.28 A | Gas Pipe Size (OD) | 3/8-in | | |
| Dawer County | | Limited Disco Class (CD) | A11.1 | | |
| Power Supply | 200/220 V 1 Dbace (0 U- | Liquid Pipe Size (OD) | 1/4-in | | |
| Normal Operational Voltage Voltage Range | 208/230 V, 1 Phase, 60 Hz 187 - 253 V | Connection Method | Flared | | |
| MCA | 1.0 A | Connection Method | i iaieu | | |
| Interconnecting Cable Wire Size | 14-4 AWG | | | | |
| J | | * Test conditions are based on AHF | RI 210/240. | | |
| | | **Sound Power ratings are per AHF | RI 270 and AHRI 350 | | |
| R41107A | AUDI | CERTIFIED | A | | |
| EATION WWW.abridirectory.org | | | | | |

12,000 BTUH MODEL

Model # SC-12FM-HP230 12,000 BTUH 230V







Dimensions

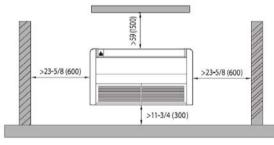
(mm) (inches)

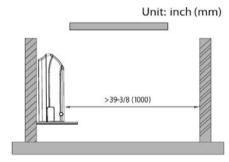
| Α | В | С | D | Н | Н |
|------|-----|------|------|------|------|
| 1220 | 225 | 1158 | 280 | 700 | 700 |
| 48.0 | 8.9 | 45.6 | 11.0 | 27.6 | 27.6 |

Note: Size refrigerant lines based on evaporator port sizes.

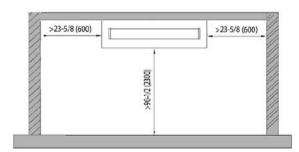
MINIMUM CLEARANCE

♦ Wall type





Ceiling type





Unit: inch (mm)

Notes:

- 1. Recommended Interconnecting Cable Type Stranded Bare Copper Conductors THHN 600V Unshielded Wire
- 2. Power wiring cable size must comply with applicable national and local codes.
- 3. Test conditions are based on AHRI 210/240.